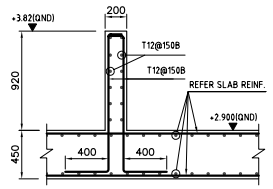

SECTION A 1/7
1 : 25

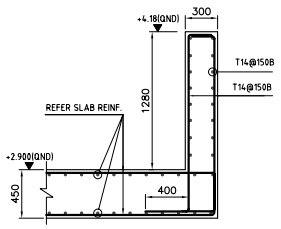

SECTION B 1/7
1 : 25

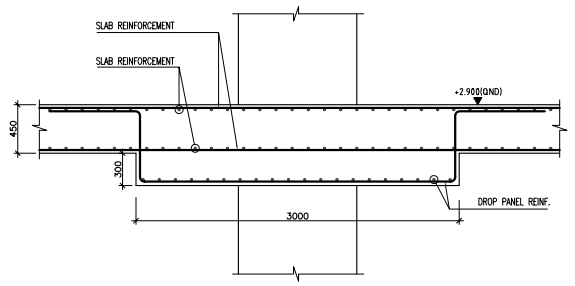

SECTION C 1/7
1 : 25

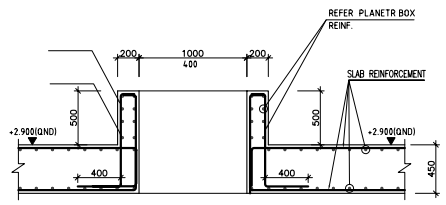

SECTION D 1/7
1 : 25

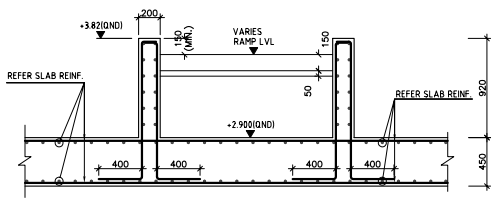

SECTION E 1/7
1 : 25

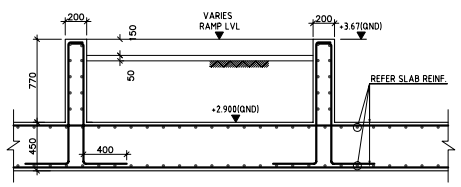

SECTION F 1/7
1 : 25

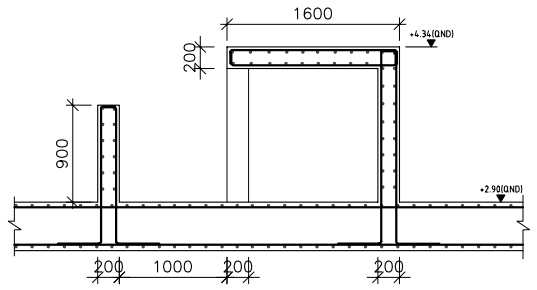

SECTION G 4/7
1 : 25

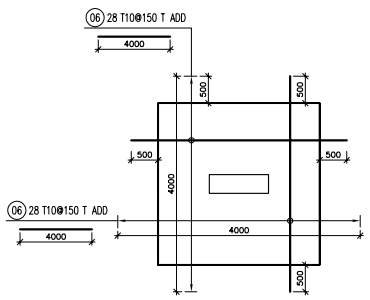

ADD. TOP REINF. OVER SUPPORT (TYPE 1)

SCALE 1:50 (8Nos)

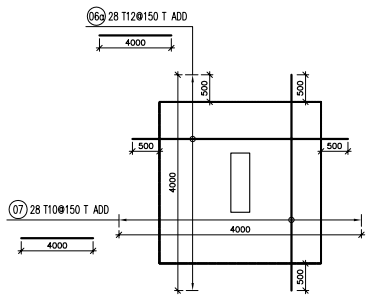

ADD. TOP REINF. OVER SUPPORT (TYPE 2)

SCALE 1:50 (2Nos)

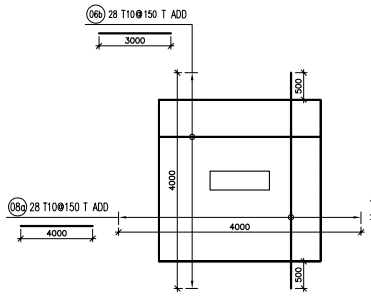

ADD. TOP REINF. OVER SUPPORT (TYPE 3)

SCALE 1:50 (1No)

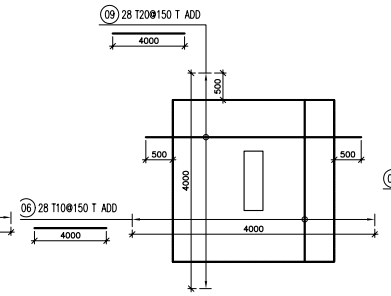

ADD. TOP REINF. OVER SUPPORT (TYPE 4)

SCALE 1:50 (3Nos)

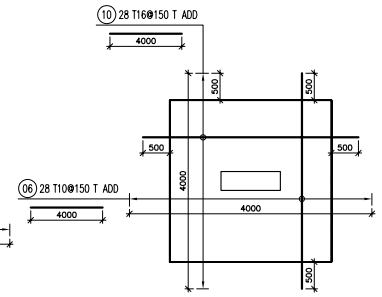

ADD. TOP REINF. OVER SUPPORT (TYPE 5)

SCALE 1:50 (3Nos)

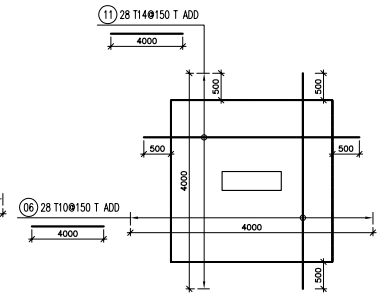

ADD. TOP REINF. OVER SUPPORT (TYPE 6)

SCALE 1:50 (3Nos)

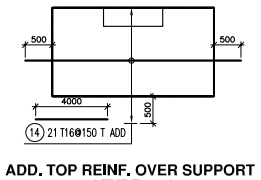

ADD. TOP REINF. OVER SUPPORT (TYPE 11)

SCALE 1:50 (3Nos)

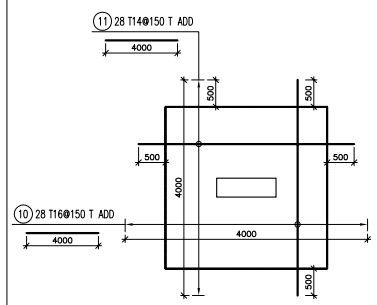

ADD. TOP REINF. OVER SUPPORT (TYPE 7)

SCALE 1:50 (1No)

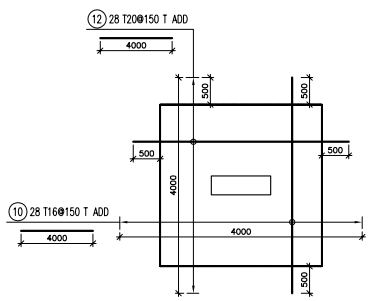

ADD. TOP REINF. OVER SUPPORT (TYPE 8)

SCALE 1:50 (1No)

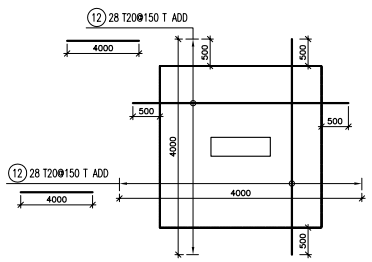

ADD. TOP REINF. OVER SUPPORT (TYPE 10)

SCALE 1:50 (2Nos)

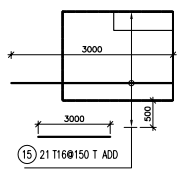

ADD. TOP REINF. OVER SUPPORT (TYPE 12)

SCALE 1:50 (1No)

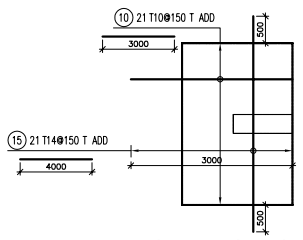

ADD. TOP REINF. OVER SUPPORT (TYPE 13)

SCALE 1:50 (3Nos)

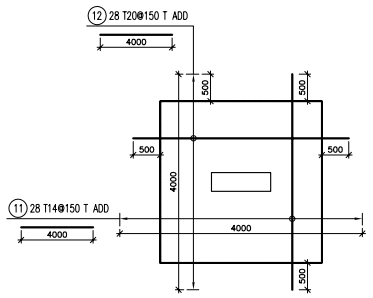

ADD. TOP REINF. OVER SUPPORT (TYPE 14)

SCALE 1:50 (1No)

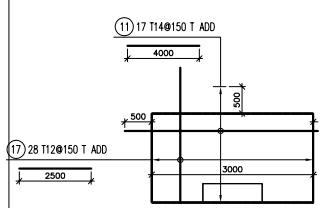

ADD. TOP REINF. OVER SUPPORT (TYPE 15)

SCALE 1:50 (1No)

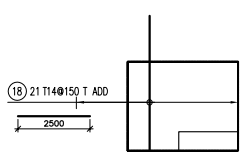

ADD. TOP REINF. OVER SUPPORT (TYPE 16)

SCALE 1:50 (1No)

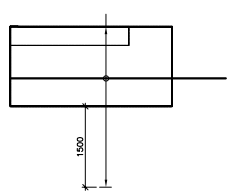

ADD. TOP REINF. OVER SUPPORT (TYPE 17)

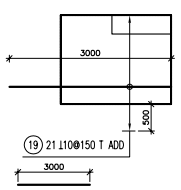

ADD. TOP REINF. OVER SUPPORT (TYPE 18)

SCALE 1:50 (1No)

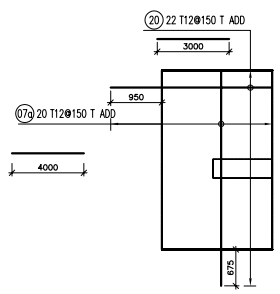

ADD. TOP REINF. OVER SUPPORT (TYPE 19)

SCALE 1:50 (1No)

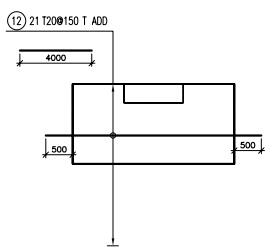

ADD. TOP REINF. OVER SUPPORT (TYPE 20)

SCALE 1:50 (1No)

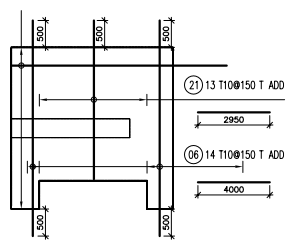

ADD. TOP REINF. OVER SUPPORT (TYPE 21)

SCALE 1:50 (1No)

0

GENERAL NOTES:

THIS DRAWING MUST BE READ WITH DRAWING OF GENERAL NOTES # 18519-SD-05-00001.

1. DIMENSIONS ARE IN MILLIMETRE AND LEVELS ARE IN METERS. 23/07/2008
2. BAR BENDING SCHEDULE ACCORDING TO BS 8666
3. DETAILING SYMBOLS AND NOTATIONS AS FOLLOWS:

01 B # 20 @150-B

01 = BAR MARK
B = NUMBER OF BARS
# = BAR SPECIFICATION.
20 = BAR DIAMETER
150 = BAR SPACING CENTER TO CENTER
B = BAR LOCATION

4. CJ - CONSTRUCTION JOINT

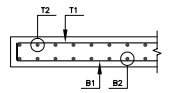

APPROVED	
APPROVED WITH COMMENTS	
NOT APPROVED / REJECTED	
COMMENTED AND RESUBMIT	
ENG.	R.E.
DATE	DATE

TRANSMITTAL NO.	REV.	DATE: 14/06/2008

Certified for co-ordination with contract documents

DEPARTMENT	COMPANY	SIGNATURE	DATE
HVAC			
PL & FF			
ELECTRICAL			
TEL/BAS/FP			
CIVIL			
OTHERS			

REFERENCE DRAWINGS

DWG. NO.	REV.	DWG. NO.	REV.	DWG. NO.	REV.

SHOP DRAWING

REV.	DESCRIPTION	DATE	DWN	CHKD	APPD	APPD
A	ISSUED FOR APPROVAL					

Program & Construction Management

Executive Architect

Contractor

Sub Contractor

TITLE

THIS IS A CAD DRAWING AND MUST NOT BE ALTERED MANUALLY

DRAWING NUMBER:	SCALE:	ORIG. DWG SIZE: A0	REV.

Sht. Con't on